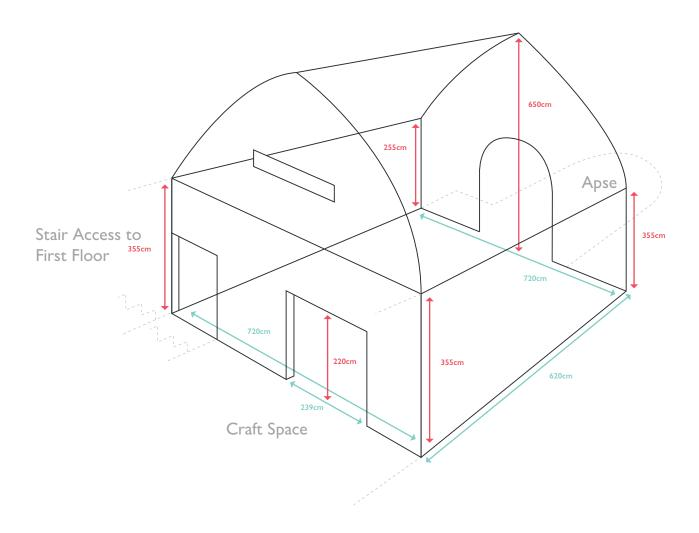
Mission Gallery

Exhibition Guidelines



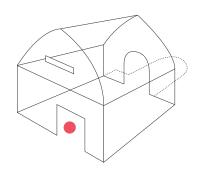


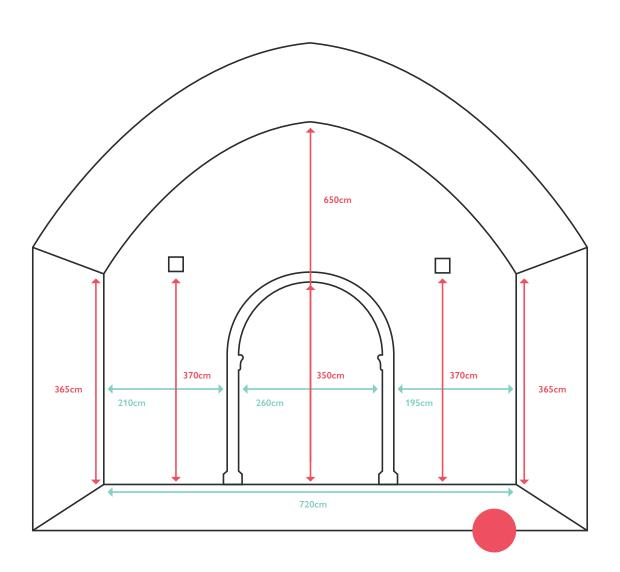
Access to the Main Exhibition Space is via the Craft Space.

The outer walls of the Exhibition Space are block boarded, other walls are plastered. All walls are painted white.

The flooring of the main Exhibition Space are made from pine and painted a medium grey. The Apse has a stone flooring painted white.

Access to the First Floor is via a door in the Exhibition Space.



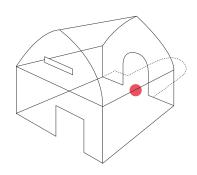


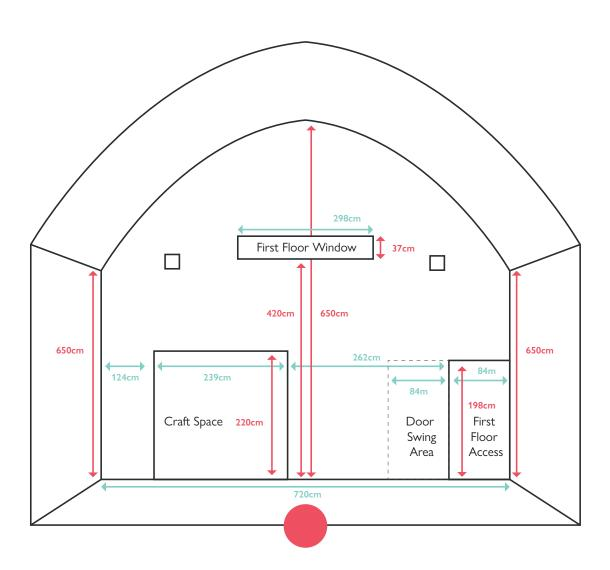
Walls

The outer walls are block boarded, other walls are plastered. All walls are painted white.

Flooring

The flooring of the main Exhibition Space is made from pine and painted a medium grey. It runs the length of the space, until the Apse.



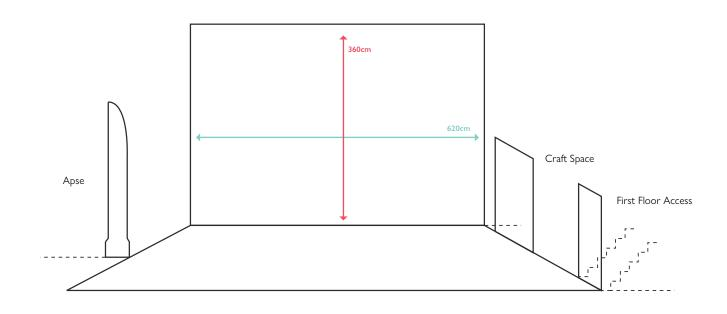


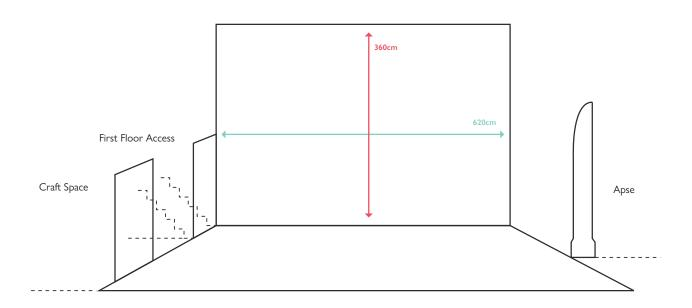
Walls

The outer walls are block boarded, other walls are plastered. All walls are painted white.

Flooring

The flooring of the main Exhibition Space is made from pine and painted a medium grey. It runs the length of the space, until the Apse.





Walls

The outer walls are block boarded, other walls are plastered. All walls are painted white.

Flooring

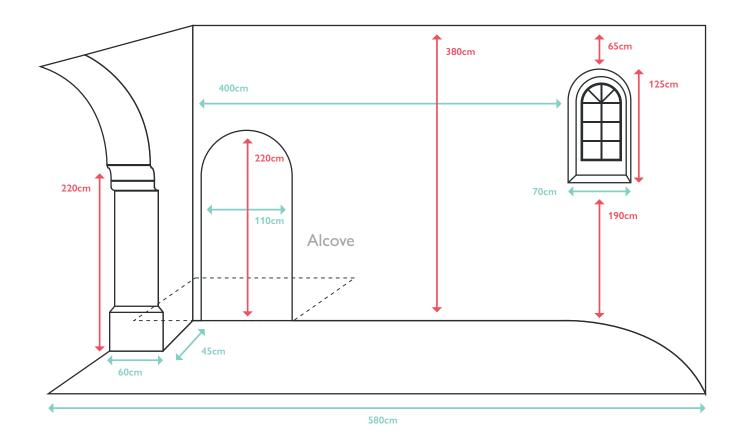
The flooring of the main Exhibition Space is made from pine and painted a medium grey. It runs the length of the space, until the Apse.

Overview of the Apse

There is a small Alcove located in the Apse.

The Apse has a flat wood ceiling painted black.

There is a lighting track in the Apse at a height of 380cm.



Walls

The walls of the Apse are made from stone and covered in plaster painted white.

Flooring

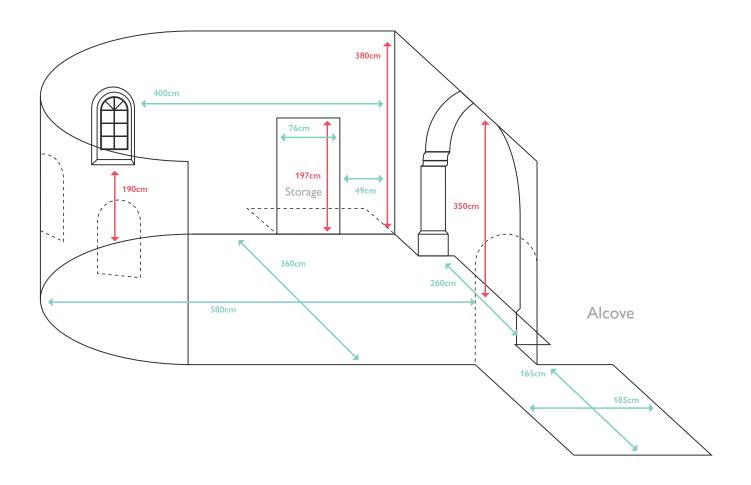
The flooring of the Apse is made from stone and painted white.

Overview of the Apse

There is a small Alcove located in the Apse.

The Apse has a flat wood ceiling painted black.

There is a lighting track in the Apse at a height of 380cm.



Walls

The walls of the Apse are made from stone and covered in plaster painted white.

Flooring

The flooring of the Apse is made from stone and painted white.